

# **KEITH V-FLOOR<sup>®</sup>/ V-SWEEP<sup>™</sup>** Trailer Design Requirements



# **Original Instructions**

©2017 KEITH Manufacturing Co. All Rights Reserved. KEITH, KEITH logo and *WALKING FLOOR* are registered trademarks of KEITH Manufacturing Co. Equipment manufactured by KEITH Manufacturing Co. is protected by numerous patents both domestic and foreign. www.keithwalkingfloor.com

# KEITH Manufacturing Co.

World Headquarters 800-547-6161 541-475-3802 541-475-2169 fax **Trailer Design Requirements:** 

#### **IMPORTANT!**

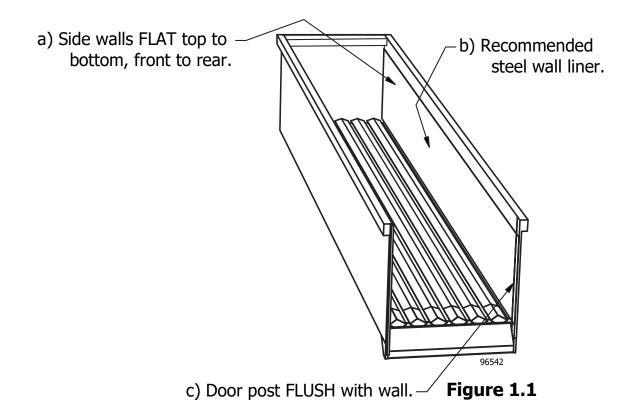
Installing a KEITH<sup>®</sup> V-FLOOR<sup>®</sup> system requires special attention to several trailer details. Following the checklist below will ensure the proper operation of the V-SWEEP<sup>™</sup> system.

Please refer to the technical instructions and drawings for complete installation directions.

## 1. Side Walls:

Figure 1.1

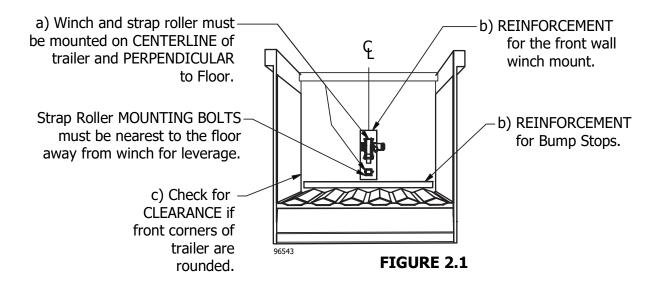
- a. Side walls must be flat from top rail to floor side seal, front to rear. No protrusions (welds, bolts, etc.)
- b. Walls can be steel, aluminum or lined.
- c. Door post must be flush with wall at door opening—NO EXCEPTIONS.



# 2. Front Wall:

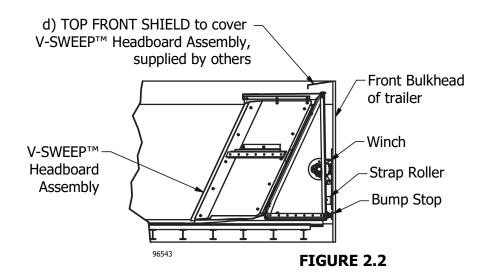
Figure 2.1

- a. The V-SWEEP<sup>™</sup> winch must be mounted on the center line of the trailer, perpendicular to the floor, to align with the strap attachment on the V-SWEEP<sup>™</sup> headboard assembly. If a strap roller is used, it must also be mounted on the center line of the trailer and be perpendicular to the floor.
- b. The front wall needs to be reinforced where the winch mounting bracket and the strap roller are attached and where the V-SWEEP<sup>™</sup> headboard assembly bump stop makes contact with the front wall.
- c. Check for clearance if front corners of trailer are rounded.



#### Figure 2.2

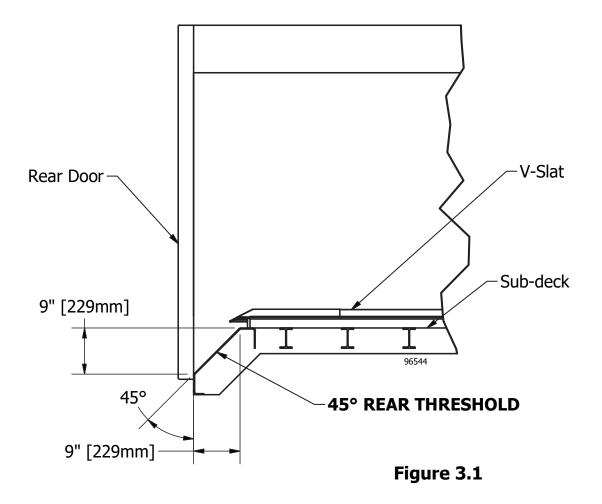
d. The top front shield must be installed above the V-SWEEP<sup>™</sup> headboard assembly, extending far enough to keep material from falling behind the V-SWEEP<sup>™</sup> system, but not so far as to prevent material from loading onto the V-SWEEP<sup>™</sup> floor tarp. (Top front shield is not supplied by KEITH)



## 3. Rear Threshold:

Figure 3.1

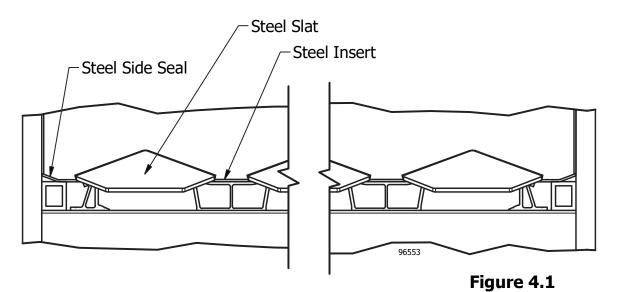
a. The rear threshold must be at a 45° angle (not flat) starting at 9" minimum from the inside of the door, requiring the door to be 9" longer.



# 4. Floor Components:

Figure 4.1

a. All floor components must be steel from wall to wall, including side seals.



All floor components must be STEEL form wall to wall, including side seals.

#### 5. Side Seal

Figure 5.1-5.2

- a. Side seal must include a 20° angle from wall to flat.
- b. Steel side seal should be attached to trailer using counter sunk rivets, counter sunk bolts or welded.
- c. The area where the side seal meets the side wall must be free of protrusions (welds).

